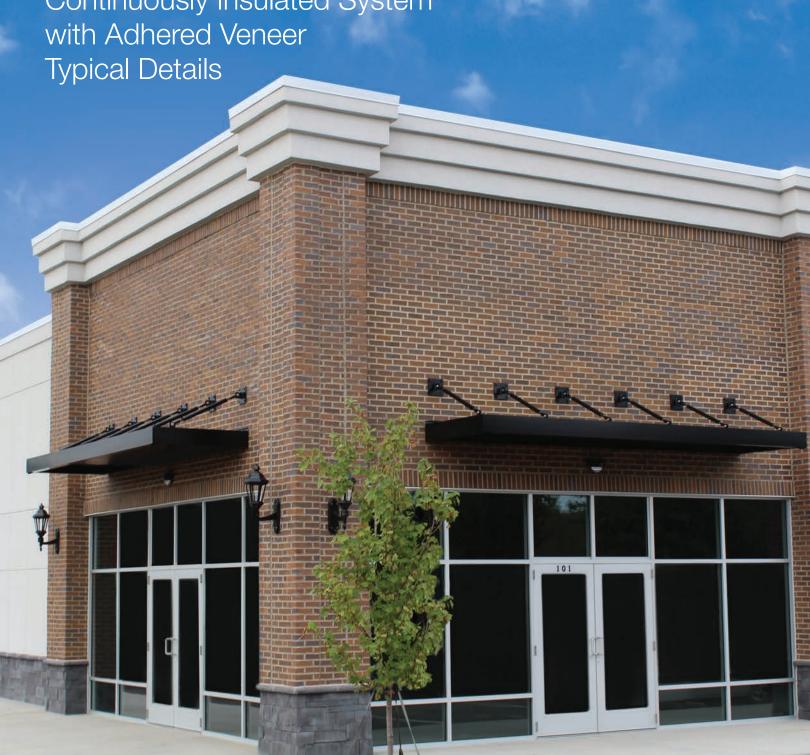


We create chemistry

FINESTONE®

Pebbletex CI-DCA with MaxGrip Veneer Mortar

Continuously Insulated System



Pebbletex CI-DCA with MaxGrip Veneer Mortar

Typical Details

Continuously Insulated System with Adhered Veneers

Table of Contents

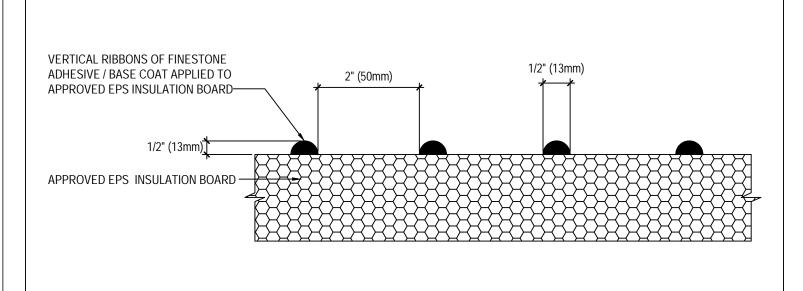
1	Typical	Adhesive	Pattern
---	---------	----------	---------

- 2 Typical Application
- 3 Typical Isometric View
- 4 Typical Outside Corner Application
- 5 Typical Pipe Penetration
- 6 Typical Expansion Joint Detail (Plan View)
- 7 Typical Expansion Joint at Change in Substrate (Plan View)
- 8 Typical Expansion Joint Detail at Floorline
- 9 Typical Drainage at Floorline
- 10 Typical Termination at Foundation
- 11 Typical Termination at Foundation (Flush)
- 12 Typical Window Head (Flush)

- 13 Typical Window Head (Flush) with Weeps
- 14 Typical Window Head (Flush) with Diverter Track
- 15 Typical Window Jamb (Flush)
- 16 Typical Window Sill (Flush)
- 17 Typical Window Head (Recessed)
- 18 Typical Window Jamb (Recessed)
- 19 Typical Window Sill Detail (Recessed)
- 20 Typical Flanged Window Head
- 21 Typical Flanged Window Jamb
- 22 Typical Flanged Window Sill
- 23 Typical Coping Detail
- 24 Typical Railing Attachment

Notes:

- Unsatisfactory conditions shall be reported to the General Contractor and corrected before the application of BASF products.
- Install BASF materials in accordance with current installation instructions.
- The details within represent BASF Corporation Wall Systems (hereinafter BASF Wall Systems) latest recommendations.
 They are presented in good faith by BASF Wall Systems. The details are subject to change without notice. BASF Wall
 Systems accepts no liability for the end use of the details. For conditions not shown, consult BASF Wall Systems for
 review of specific detail.

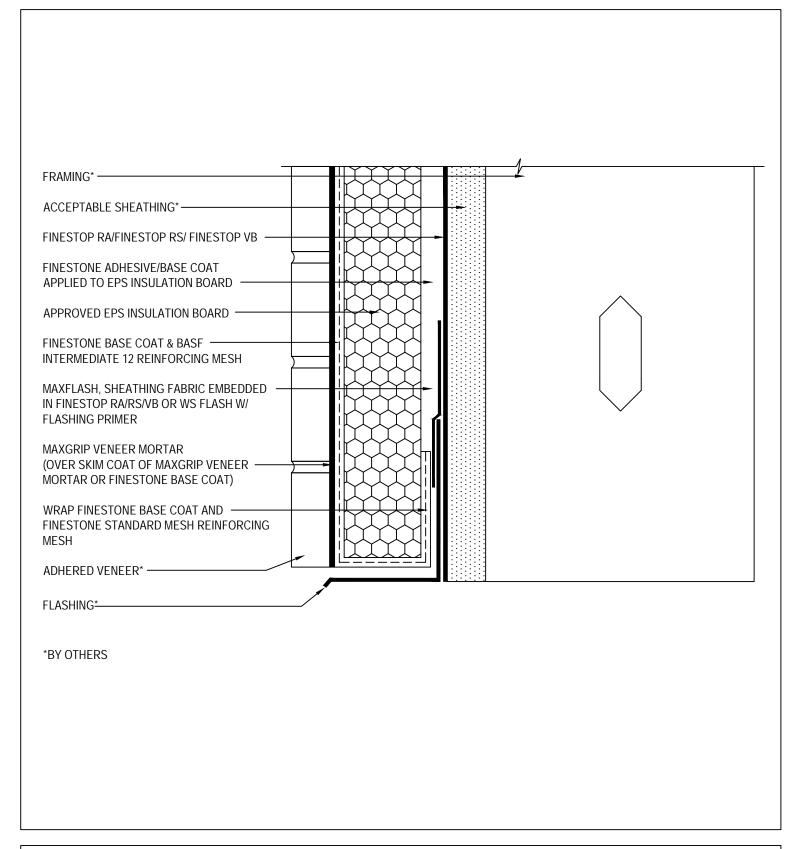


TYPICAL ADHESIVE PATTERN PEBBLETEX CI DCA WITH MAXGRIP VENEER MORTAR

SCALE: NTS

01

Structure, substrates, flashing, sealant, and other items which are not part of the Finestone Pebbletex CI DCA with MaxGrip Veneer Mortar system are the responsibility of others. This detail is subject to change without notice. BASF Corporation - Wall Systems accepts no liability for the end use of this detail. For conditions not shown, consult BASF Wall Systems for review of specific detail.



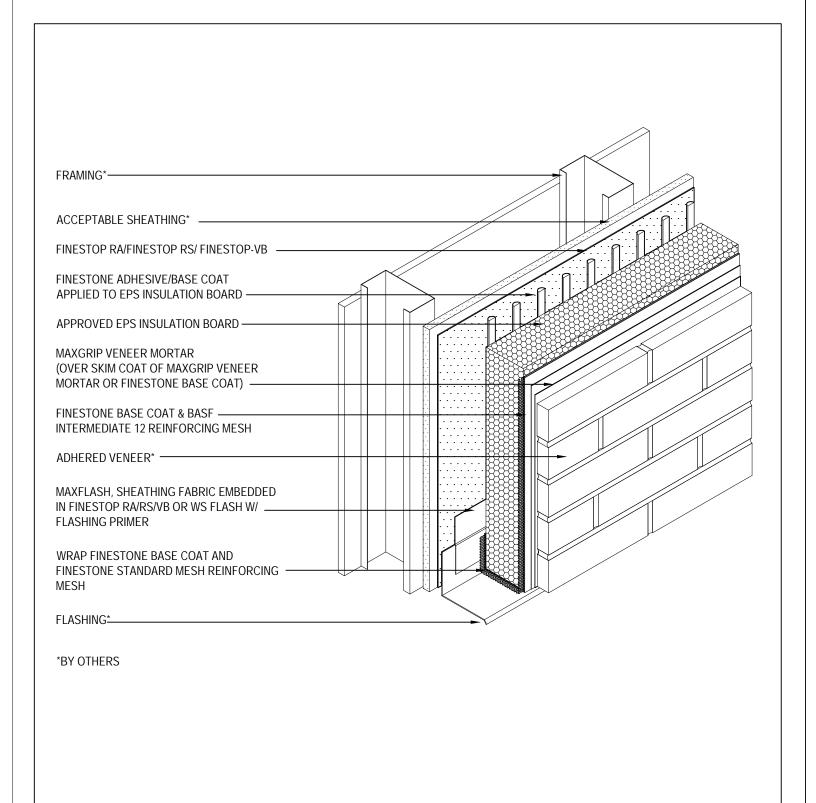
TYPICAL APPLICATION

PEBBLETEX CI DCA WITH MAXGRIP VENEER MORTAR

SCALE: NTS

02

Structure, substrates, flashing, sealant, and other items which are not part of the Finestone Pebbletex CI DCA with MaxGrip Veneer Mortar system are the responsibility of others. This detail is subject to change without notice. BASF Corporation - Wall Systems accepts no liability for the end use of this detail. For conditions not shown, consult BASF Wall Systems for review of specific detail.



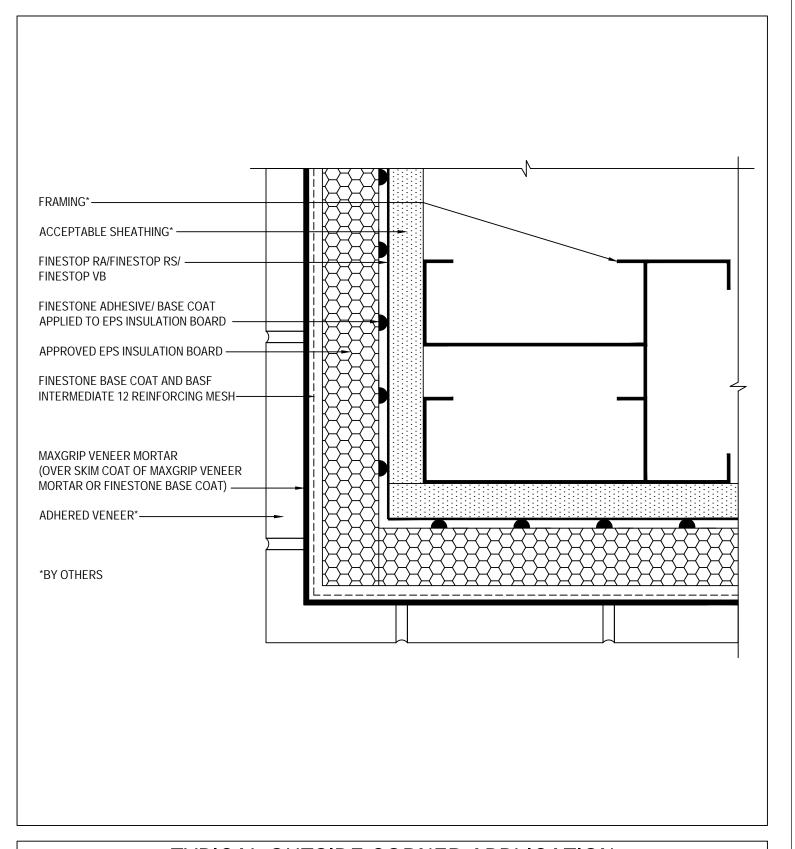
TYPICAL ISOMETRIC VIEW

PEBBLETEX CI DCA WITH MAXGRIP VENEER MORTAR

SCALE: NTS

03

Structure, substrates, flashing, sealant, and other items which are not part of the Finestone Pebbletex CI DCA with MaxGrip Veneer Mortar system are the responsibility of others. This detail is subject to change without notice. BASF Corporation - Wall Systems accepts no liability for the end use of this detail. For conditions not shown, consult BASF Wall Systems for review of specific detail.

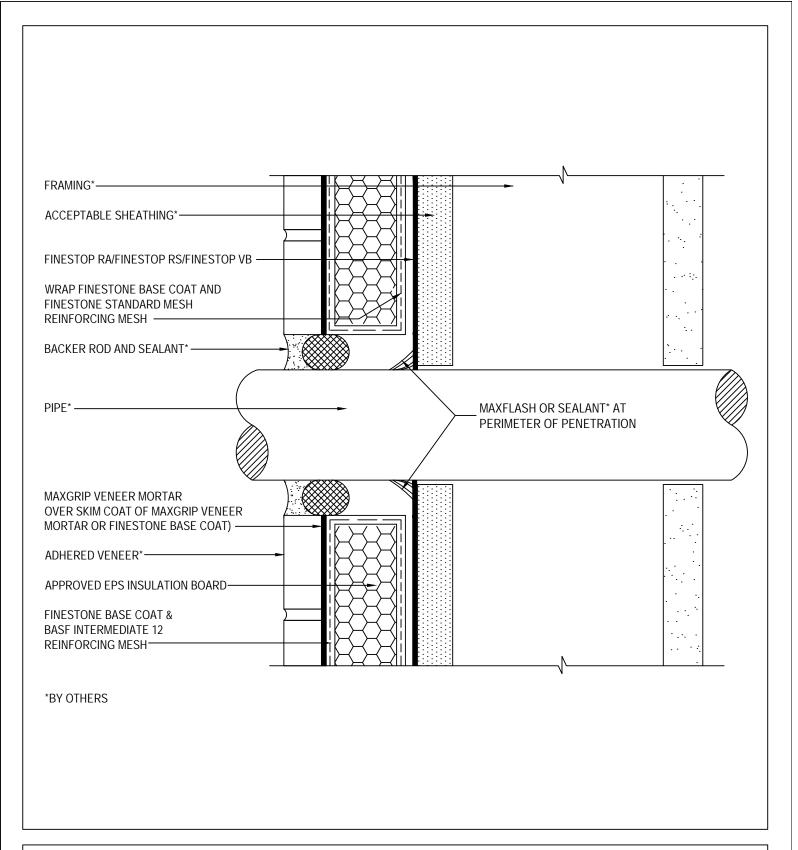


TYPICAL OUTSIDE CORNER APPLICATION PEBBLETEX CI DCA WITH MAXGRIP VENEER MORTAR

SCALE: NTS

04

Structure, substrates, flashing, sealant, and other items which are not part of the Finestone Pebbletex CI DCA with MaxGrip Veneer Mortar system are the responsibility of others. This detail is subject to change without notice. BASF Corporation - Wall Systems accepts no liability for the end use of this detail. For conditions not shown, consult BASF Wall Systems for review of specific detail.



TYPICAL PIPE PENETRATION

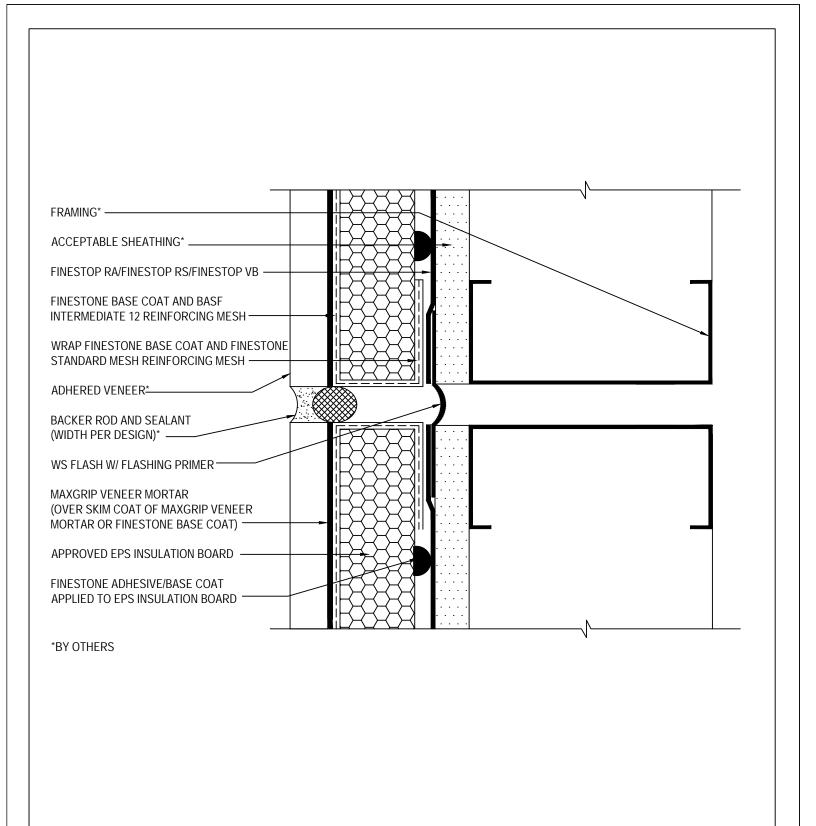
PEBBLETEX CI DCA WITH MAXGRIP VENEER MORTAR

SCALE: NTS

05

Structure, substrates, flashing, sealant, and other items which are not part of the Finestone Pebbletex CI DCA with MaxGrip Veneer Mortar system are the responsibility of others. This detail is subject to change without notice. BASF Corporation - Wall Systems accepts no liability for the end use of this detail. For conditions not shown, consult BASF Wall Systems for review of specific detail.





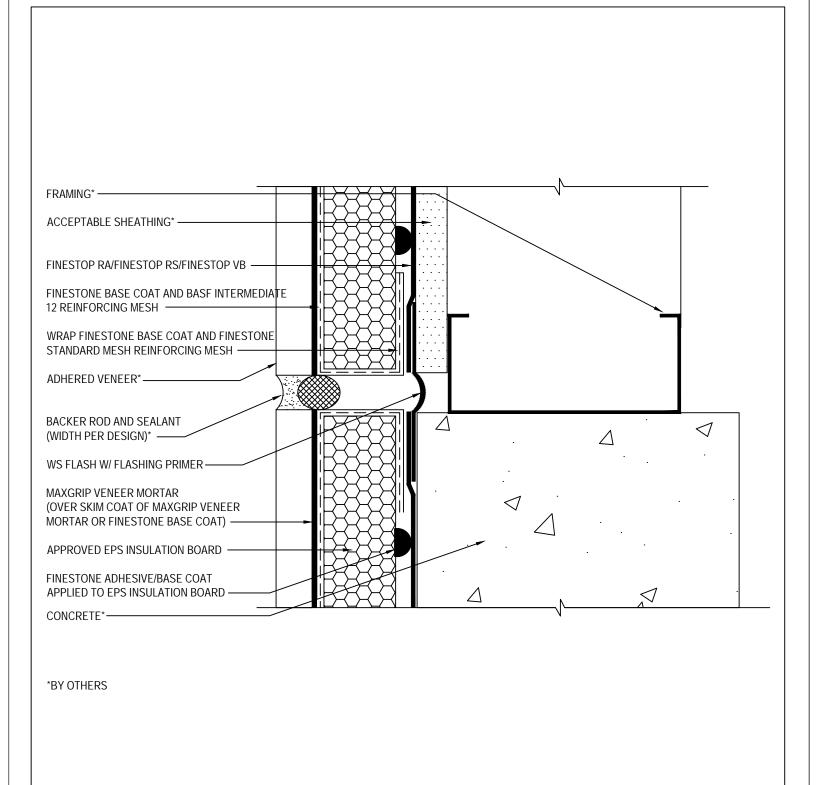
TYPICAL EXPANSION JOINT DETAIL (PLAN VIEW) PEBBLETEX CI DCA WITH MAXGRIP VENEER MORTAR

SCALE: NTS

06

Structure, substrates, flashing, sealant, and other items which are not part of the Finestone Pebbletex CI DCA with MaxGrip Veneer Mortar system are the responsibility of others. This detail is subject to change without notice. BASF Corporation - Wall Systems accepts no liability for the end use of this detail. For conditions not shown, consult BASF Wall Systems for review of specific detail.



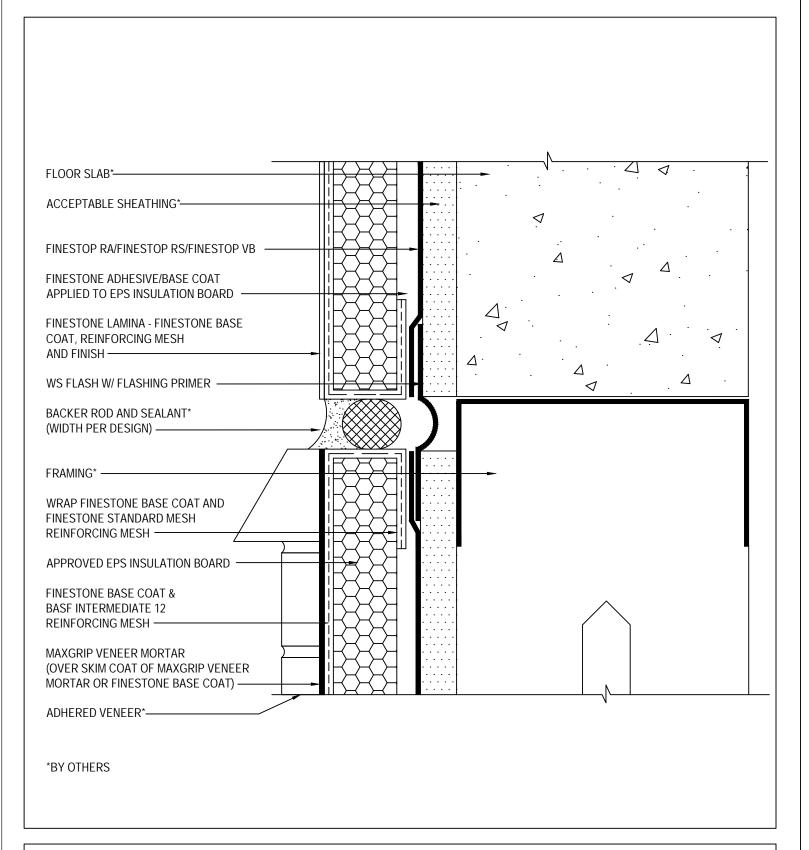


TYPICAL EXPANSION JOINT AT CHANGE IN SUBSTRATE (PLAN VIEW) PEBBLETEX CI DCA WITH MAXGRIP VENEER MORTAR

SCALE: NTS

07

Structure, substrates, flashing, sealant, and other items which are not part of the Finestone Pebbletex CI DCA with MaxGrip Veneer Mortar system are the responsibility of others. This detail is subject to change without notice. BASF Corporation - Wall Systems accepts no liability for the end use of this detail. For conditions not shown, consult BASF Wall Systems for review of specific detail.



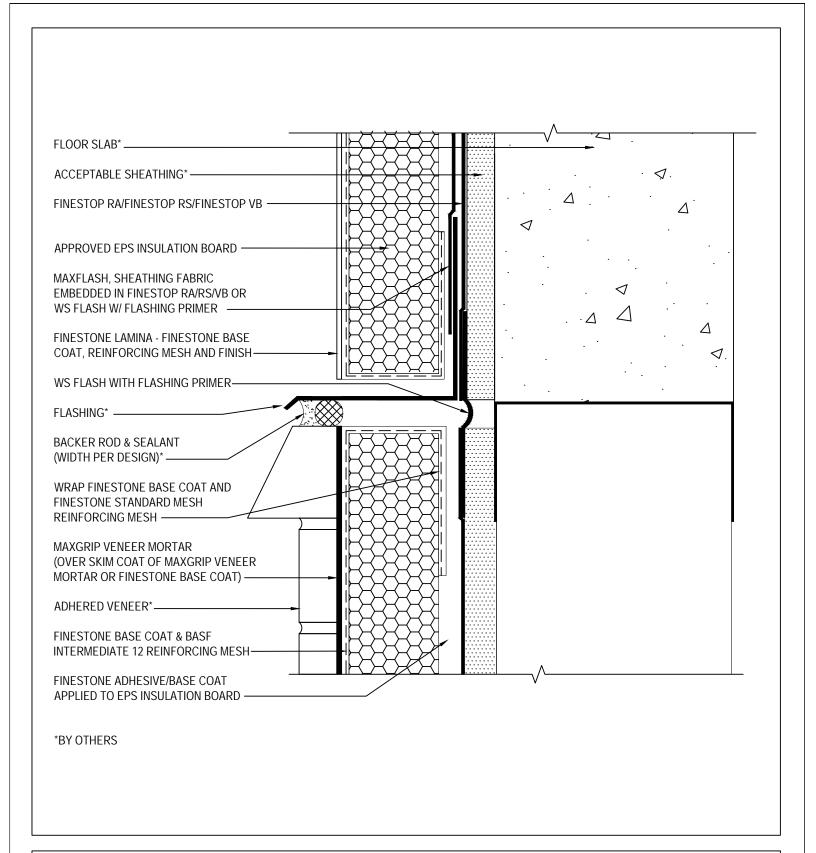
TYPICAL EXPANSION JOINT DETAIL AT FLOORLINE PEBBLETEX CI DCA WITH MAXGRIP VENEER MORTAR

SCALE: NTS

80

Structure, substrates, flashing, sealant, and other items which are not part of the Finestone Pebbletex CI DCA with MaxGrip Veneer Mortar system are the responsibility of others. This detail is subject to change without notice. BASF Corporation - Wall Systems accepts no liability for the end use of this detail. For conditions not shown, consult BASF Wall Systems for review of specific detail.





TYPICAL DRAINAGE AT FLOORLINE

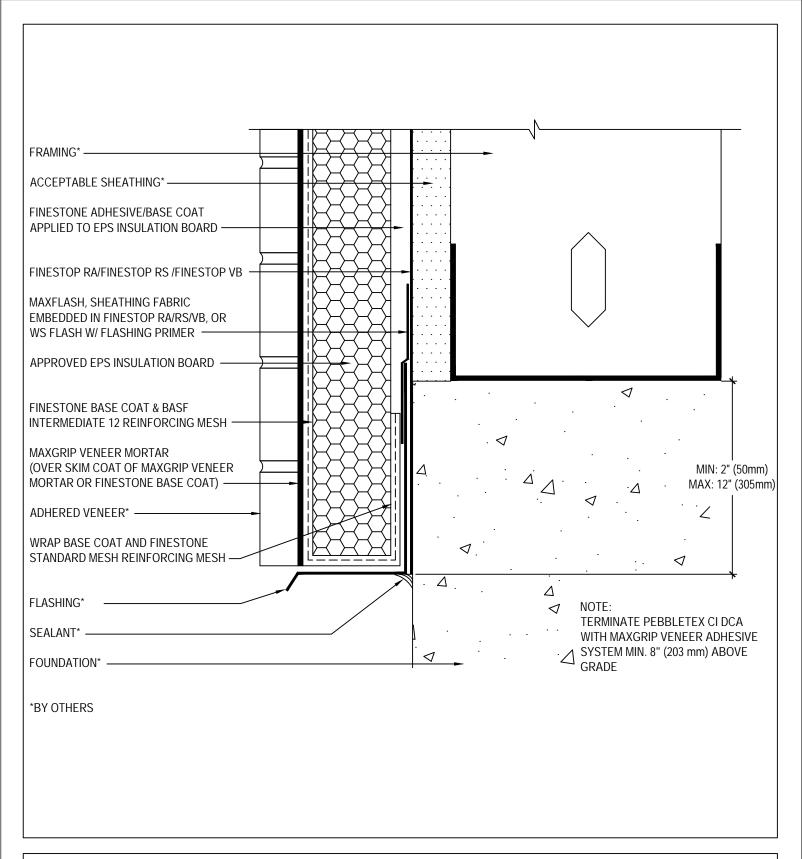
PEBBLETEX CI DCA WITH MAXGRIP VENEER MORTAR

SCALE: NTS

09

Structure, substrates, flashing, sealant, and other items which are not part of the Finestone Pebbletex CI DCA with MaxGrip Veneer Mortar system are the responsibility of others. This detail is subject to change without notice. BASF Corporation - Wall Systems accepts no liability for the end use of this detail. For conditions not shown, consult BASF Wall Systems for review of specific detail.



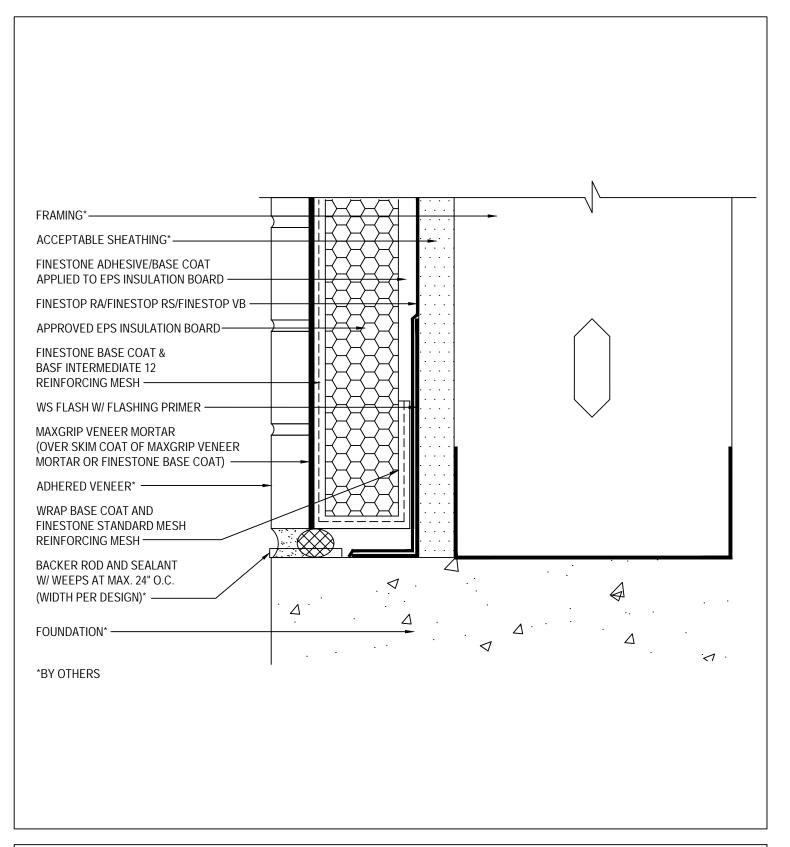


TYPICAL TERMINATION AT FOUNDATION PEBBLETEX CI DCA WITH MAXGRIP VENEER MORTAR

SCALE: NTS

10

Structure, substrates, flashing, sealant, and other items which are not part of the Finestone Pebbletex CI DCA with MaxGrip Veneer Mortar system are the responsibility of others. This detail is subject to change without notice. BASF Corporation - Wall Systems accepts no liability for the end use of this detail. For conditions not shown, consult BASF Wall Systems for review of specific detail.

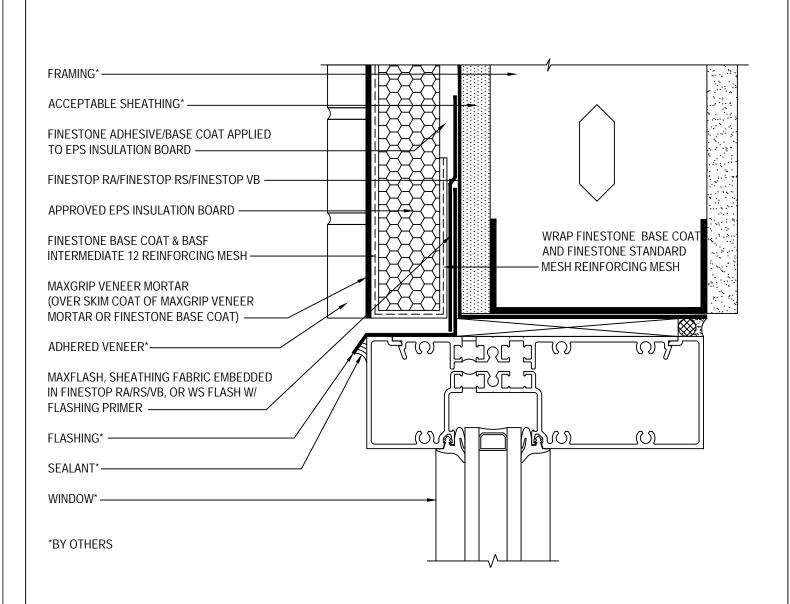


TYPICAL TERMINATION AT FOUNDATION (FLUSH) PEBBLETEX CI DCA WITH MAXGRIP VENEER MORTAR

SCALE: NTS

11

Structure, substrates, flashing, sealant, and other items which are not part of the Finestone Pebbletex CI DCA with MaxGrip Veneer Mortar system are the responsibility of others. This detail is subject to change without notice. BASF Corporation - Wall Systems accepts no liability for the end use of this detail. For conditions not shown, consult BASF Wall Systems for review of specific detail.



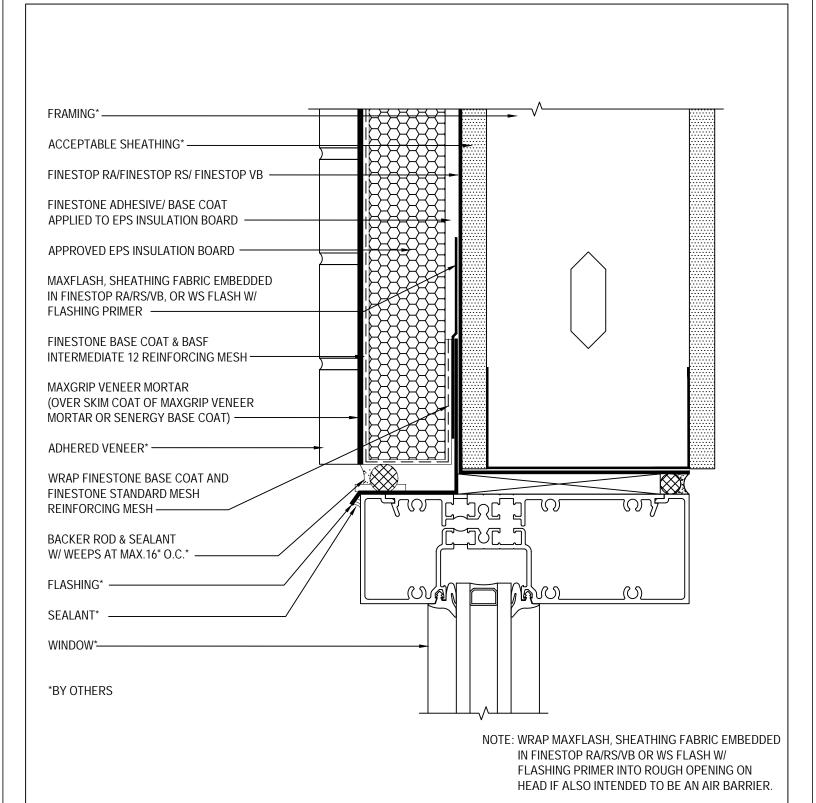
NOTE: WRAP MAXFLASH, SHEATHING FABRIC EMBEDDED IN FINESTOP RA/RS/VB OR WS FLASH W/ FLASHING PRIMER INTO ROUGH OPENING ON HEAD IF INTENDED TO BE AN AIR BARRIER.

TYPICAL WINDOW HEAD (FLUSH) PEBBLETEX CI DCA WITH MAXGRIP VENEER MORTAR

SCALE: NTS

12

Structure, substrates, flashing, sealant, and other items which are not part of the Finestone Pebbletex CI DCA with MaxGrip Veneer Mortar system are the responsibility of others. This detail is subject to change without notice. BASF Corporation - Wall Systems accepts no liability for the end use of this detail. For conditions not shown, consult BASF Wall Systems for review of specific detail.

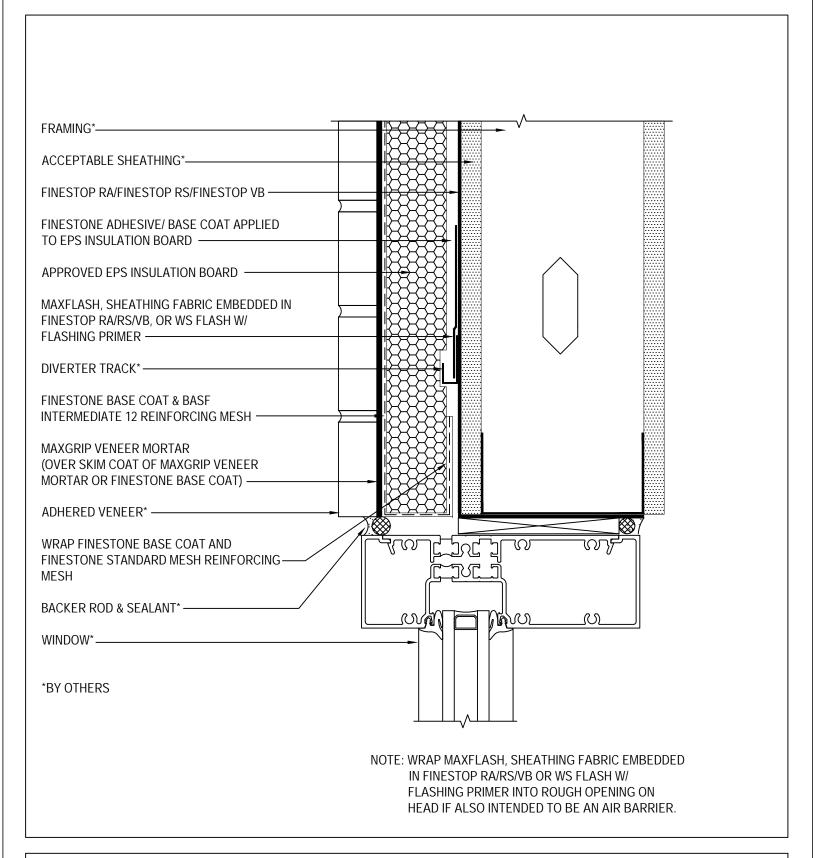


TYPICAL WINDOW HEAD (FLUSH) WITH WEEPS PEBBLETEX CI DCA WITH MAXGRIP VENEER MORTAR

SCALE: NTS

13

Structure, substrates, flashing, sealant, and other items which are not part of the Finestone Pebbletex CI DCA with MaxGrip Veneer Mortar system are the responsibility of others. This detail is subject to change without notice. BASF Corporation - Wall Systems accepts no liability for the end use of this detail. For conditions not shown, consult BASF Wall Systems for review of specific detail.

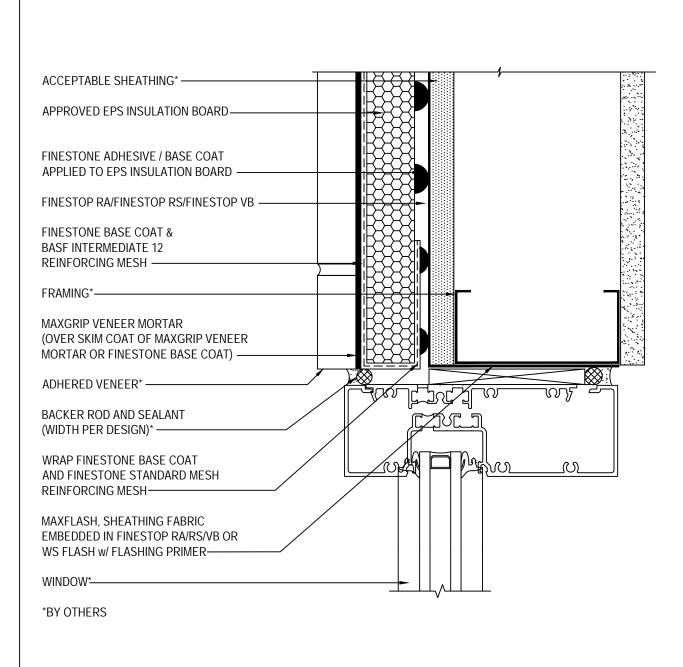


TYPICAL WINDOW HEAD (FLUSH) WITH DIVERTER TRACK PEBBLETEX CI DCA WITH MAXGRIP VENEER MORTAR

SCALE: NTS

14

Structure, substrates, flashing, sealant, and other items which are not part of the Finestone Pebbletex CI DCA with MaxGrip Veneer Mortar system are the responsibility of others. This detail is subject to change without notice. BASF Corporation - Wall Systems accepts no liability for the end use of this detail. For conditions not shown, consult BASF Wall Systems for review of specific detail.

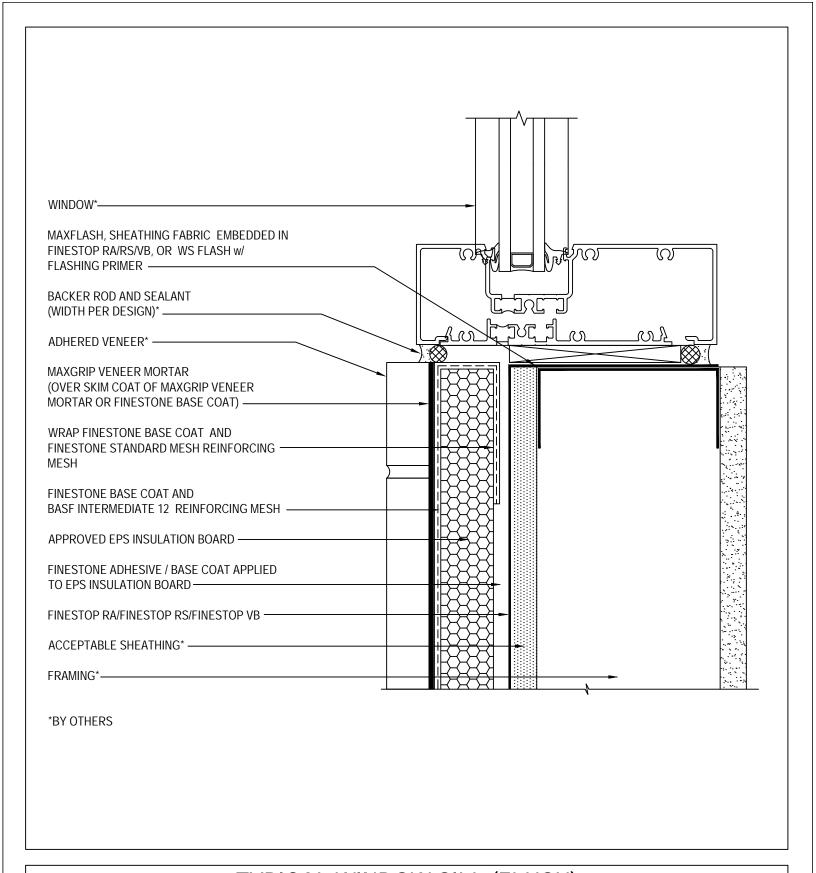


TYPICAL WINDOW JAMB (FLUSH) PEBBLETEX CI DCA WITH MAXGRIP VENEER MORTAR

SCALE: NTS

15

Structure, substrates, flashing, sealant, and other items which are not part of the Finestone Pebbletex CI DCA with MaxGrip Veneer Mortar system are the responsibility of others. This detail is subject to change without notice. BASF Corporation - Wall Systems accepts no liability for the end use of this detail. For conditions not shown, consult BASF Wall Systems for review of specific detail.



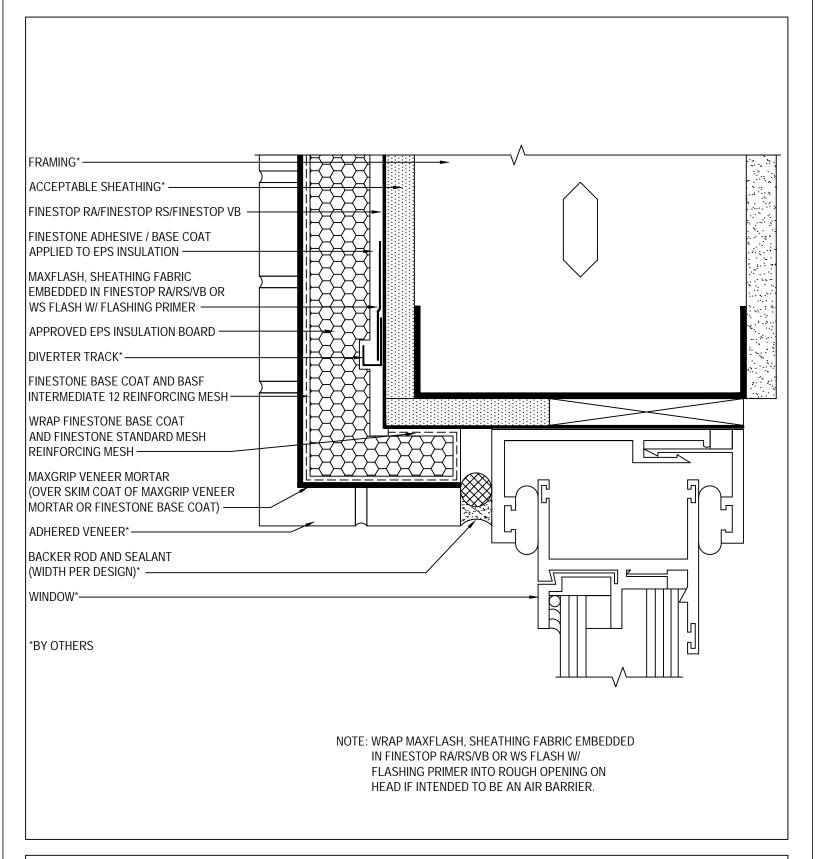
TYPICAL WINDOW SILL (FLUSH)

PEBBLETEX CI DCA WITH MAXGRIP VENEER MORTAR

SCALE: NTS

16

Structure, substrates, flashing, sealant, and other items which are not part of the Finestone Pebbletex CI DCA with MaxGrip Veneer Mortar system are the responsibility of others. This detail is subject to change without notice. BASF Corporation - Wall Systems accepts no liability for the end use of this detail. For conditions not shown, consult BASF Wall Systems for review of specific detail.

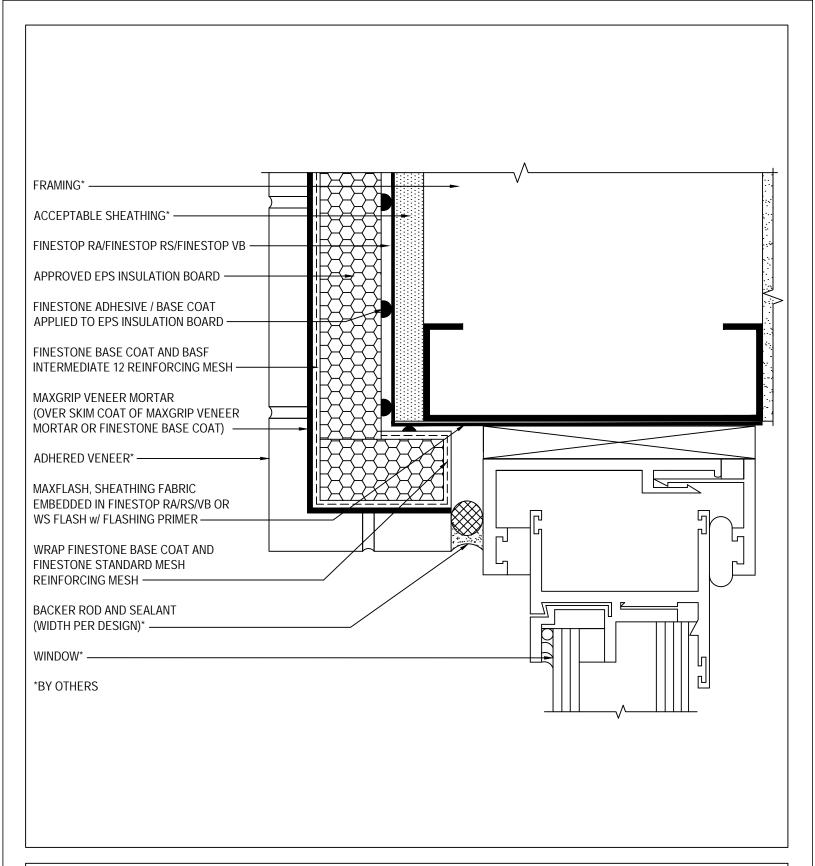


TYPICAL WINDOW HEAD (RECESSED) PEBBLETEX CI DCA WITH MAXGRIP VENEER MORTAR

SCALE: NTS

17

Structure, substrates, flashing, sealant, and other items which are not part of the Finestone Pebbletex CI DCA with MaxGrip Veneer Mortar system are the responsibility of others. This detail is subject to change without notice. BASF Corporation - Wall Systems accepts no liability for the end use of this detail. For conditions not shown, consult BASF Wall Systems for review of specific detail.

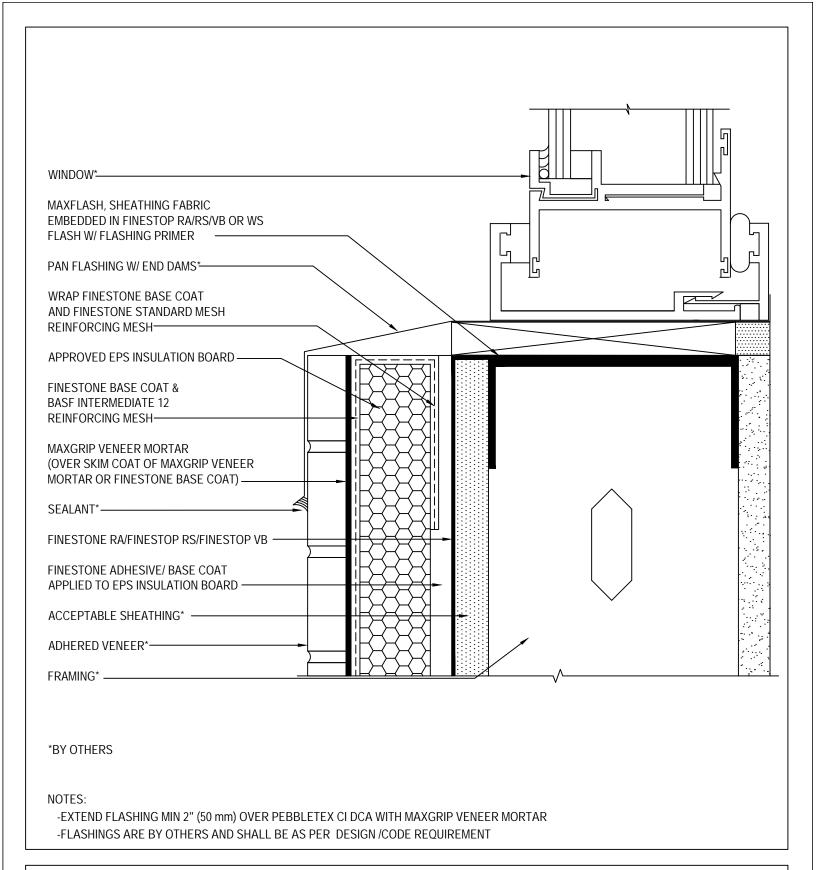


TYPICAL WINDOW JAMB (RECESSED) PEBBLETEX CI DCA WITH MAXGRIP VENEER MORTAR

SCALE: NTS

18

Structure, substrates, flashing, sealant, and other items which are not part of the Finestone Pebbletex CI DCA with MaxGrip Veneer Mortar system are the responsibility of others. This detail is subject to change without notice. BASF Corporation - Wall Systems accepts no liability for the end use of this detail. For conditions not shown, consult BASF Wall Systems for review of specific detail.

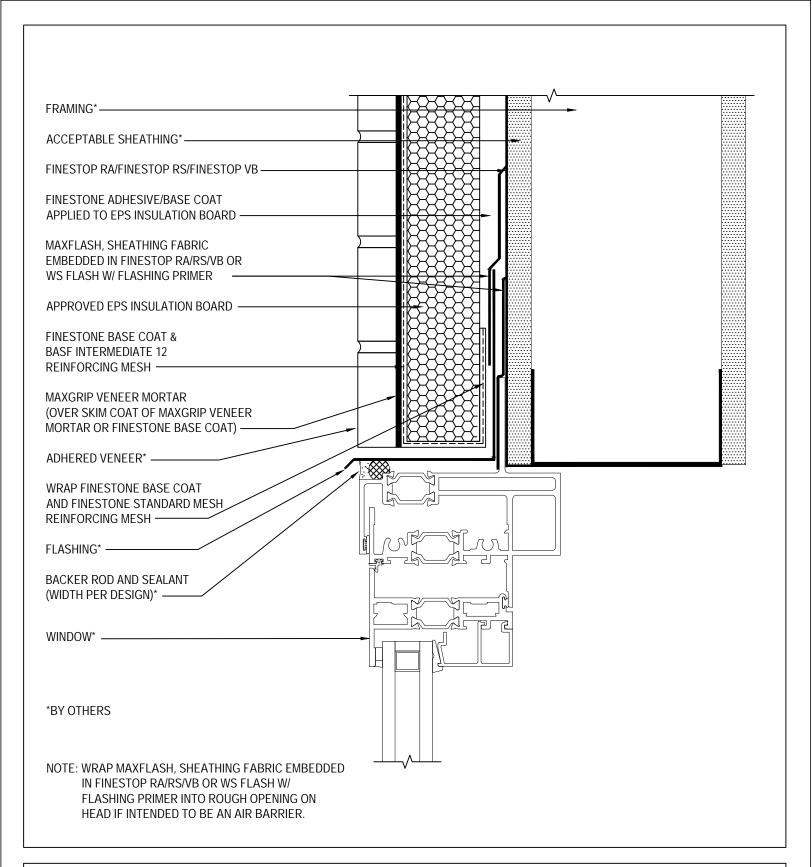


TYPICAL WINDOW SILL DETAIL (RECESSED) PEBBLETEX CI DCA WITH MAXGRIP VENEER MORTAR

SCALE: NTS

19

Structure, substrates, flashing, sealant, and other items which are not part of the Finestone Pebbletex CI DCA with MaxGrip Veneer Mortar system are the responsibility of others. This detail is subject to change without notice. BASF Corporation - Wall Systems accepts no liability for the end use of this detail. For conditions not shown, consult BASF Wall Systems for review of specific detail.

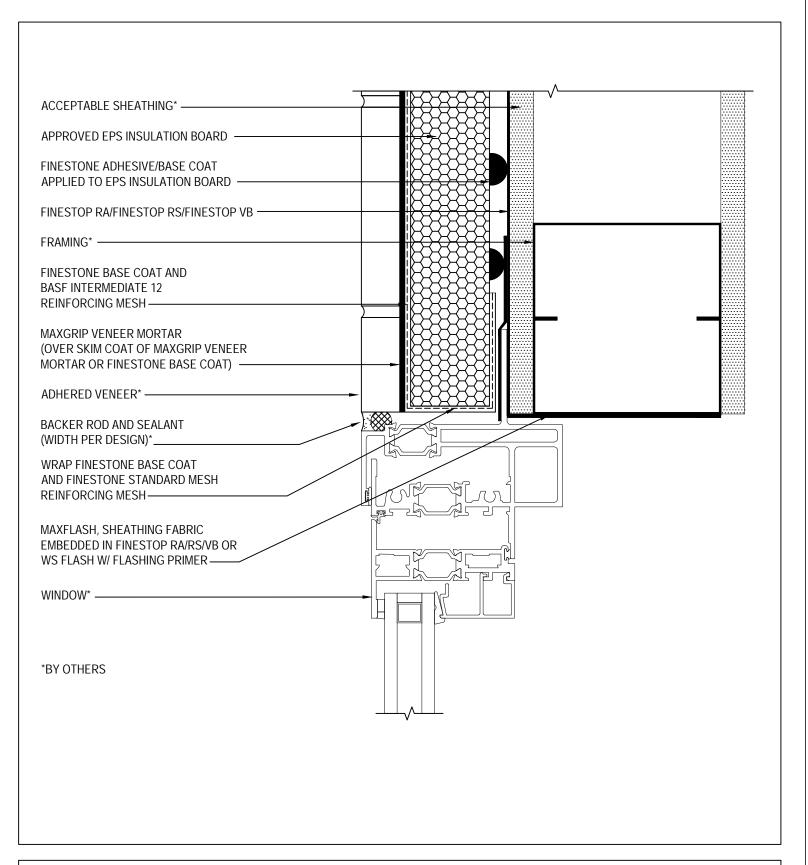


TYPICAL FLANGED WINDOW HEAD PEBBLETEX CI DCA WITH MAXGRIP VENEER MORTAR

SCALE: NTS

20

Structure, substrates, flashing, sealant, and other items which are not part of the Finestone Pebbletex CI DCA with MaxGrip Veneer Mortar system are the responsibility of others. This detail is subject to change without notice. BASF Corporation - Wall Systems accepts no liability for the end use of this detail. For conditions not shown, consult BASF Wall Systems for review of specific detail.

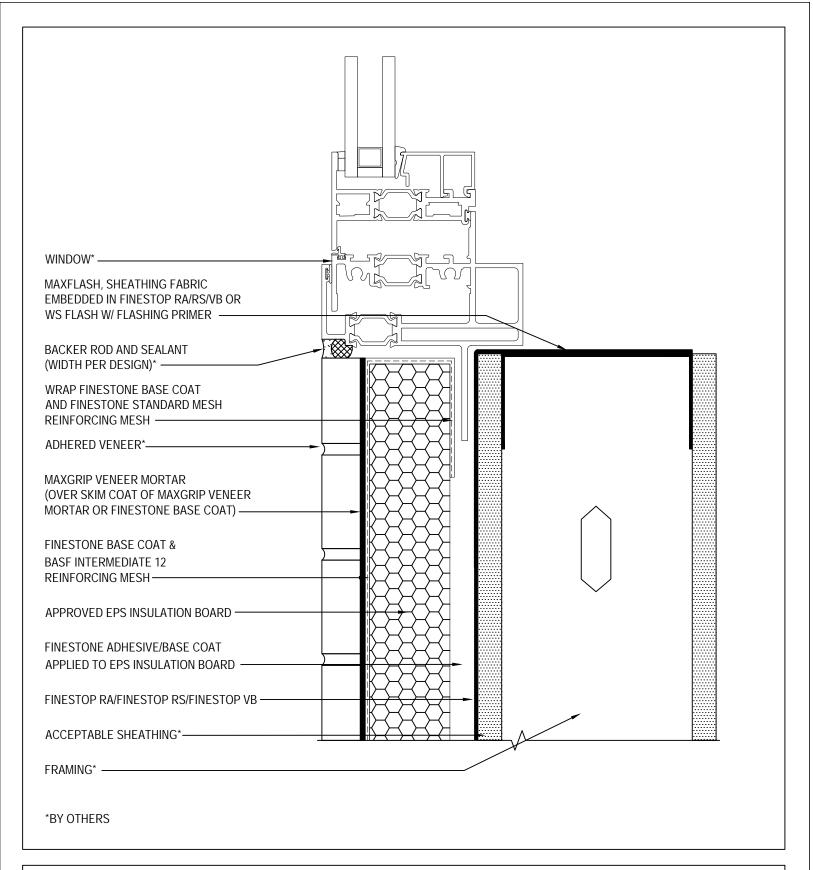


TYPICAL FLANGED WINDOW JAMB PEBBLETEX CI DCA WITH MAXGRIP VENEER MORTAR

SCALE: NTS

21

Structure, substrates, flashing, sealant, and other items which are not part of the Finestone Pebbletex CI DCA with MaxGrip Veneer Mortar system are the responsibility of others. This detail is subject to change without notice. BASF Corporation - Wall Systems accepts no liability for the end use of this detail. For conditions not shown, consult BASF Wall Systems for review of specific detail.

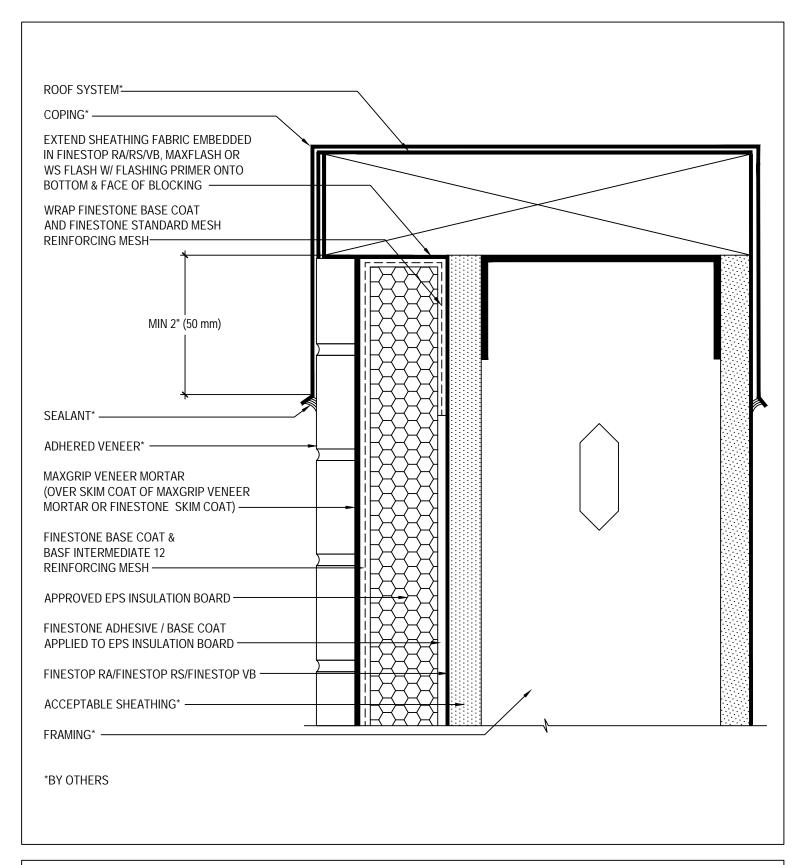


TYPICAL FLANGED WINDOW SILL PEBBLETEX CI DCA WITH MAXGRIP VENEER MORTAR

SCALE: NTS

22

Structure, substrates, flashing, sealant, and other items which are not part of the Finestone Pebbletex CI DCA with MaxGrip Veneer Mortar system are the responsibility of others. This detail is subject to change without notice. BASF Corporation - Wall Systems accepts no liability for the end use of this detail. For conditions not shown, consult BASF Wall Systems for review of specific detail.

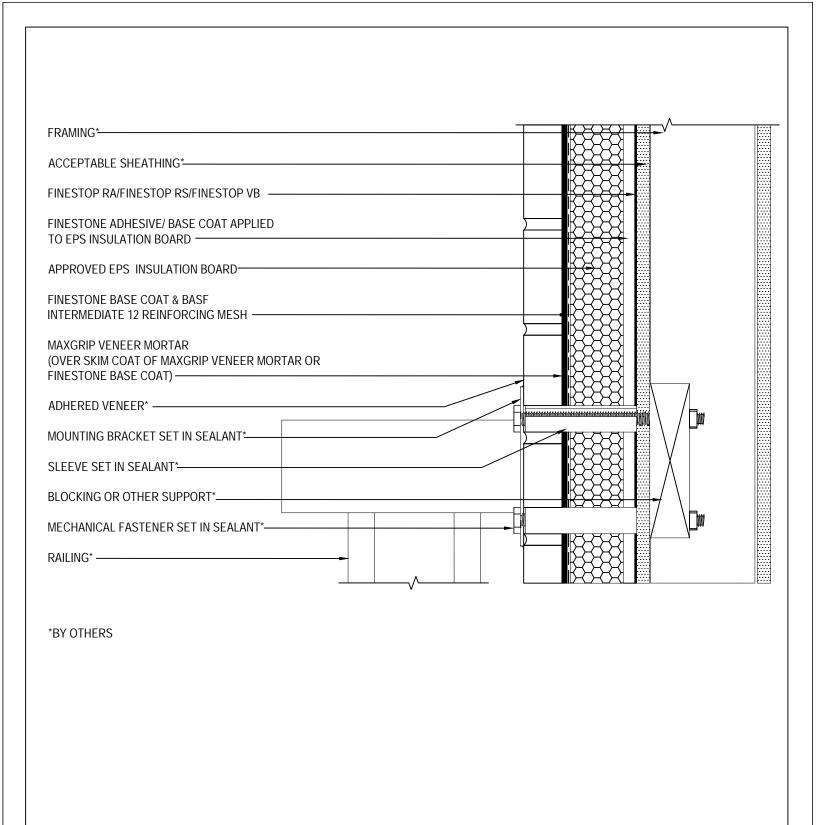


TYPICAL COPING DETAIL PEBBLETEX CI DCA WITH MAXGRIP VENEER MORTAR

SCALE: NTS

23

Structure, substrates, flashing, sealant, and other items which are not part of the Finestone Pebbletex CI DCA with MaxGrip Veneer Mortar system are the responsibility of others. This detail is subject to change without notice. BASF Corporation - Wall Systems accepts no liability for the end use of this detail. For conditions not shown, consult BASF Wall Systems for review of specific detail.



TYPICAL RAILING ATTACHMENT PEBBLETEX CI DCA WITH MAXGRIP VENEER MORTAR

SCALE: NTS

24

Structure, substrates, flashing, sealant, and other items which are not part of the Finestone Pebbletex CI DCA with MaxGrip Veneer Mortar system are the responsibility of others. This detail is subject to change without notice. BASF Corporation - Wall Systems accepts no liability for the end use of this detail. For conditions not shown, consult BASF Wall Systems for review of specific detail.

BASF Corporation - Wall Systems 889 Valley Park Drive

889 Valley Park Drive Shakopee, MN 55379 Phone: 888.338.7170

www.finestone.basf.com ©2019 BASF Corporation

rev 09/2019