

FINESTONE®



Finescreen 1000 with MaxGrip Veneer Mortar

Typical Details

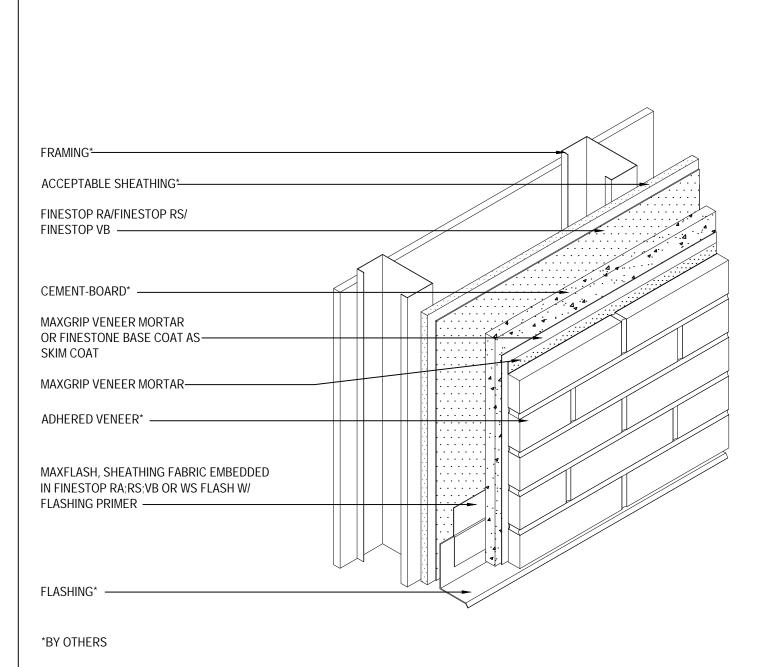
Cement Board System with Adhered Veneer

Table of Contents

- 1 Isometric View
- 2 Typical Termination at Foundation
- 3 Typical EIFS Abutment to Adhered Veneer
- 4 Typical Outside Corner Application
- 5 Typical Inside Corner
- 6 Typical Window Jamb (Flush)
- 7 Typical Window Head (Flush)
- 8 Typical Window Sill Detail (Flush)
- 9 Typical Roof Edge Flashing Detail
- 10 Typical Column Base Termination
- 11 Typical Light Fixture
- 12 Typical Pipe Penetration Typical
- 13 Typical Termination at Dissimilar Material (Plan View)

Notes:

- . Unsatisfactory conditions shall be reported to the General Contractor and corrected before the application of BASF products.
- Install BASF materials in accordance with current installation instructions.
- The details within represent BASF Corporation Wall Systems (hereinafter BASF Wall Systems) latest recommendations.
 They are presented in good faith by BASF Wall Systems. The details are subject to change without notice. BASF Wall
 Systems accepts no liability for the end use of the details. For conditions not shown, consult BASF Wall Systems for
 review of specific detail.



NOTE: Cement board joints are treated with Finestone reinforcing mesh and base coat prior to skim coat application per Finescreen 1000 with MaxGrip Veneer Mortar instructions

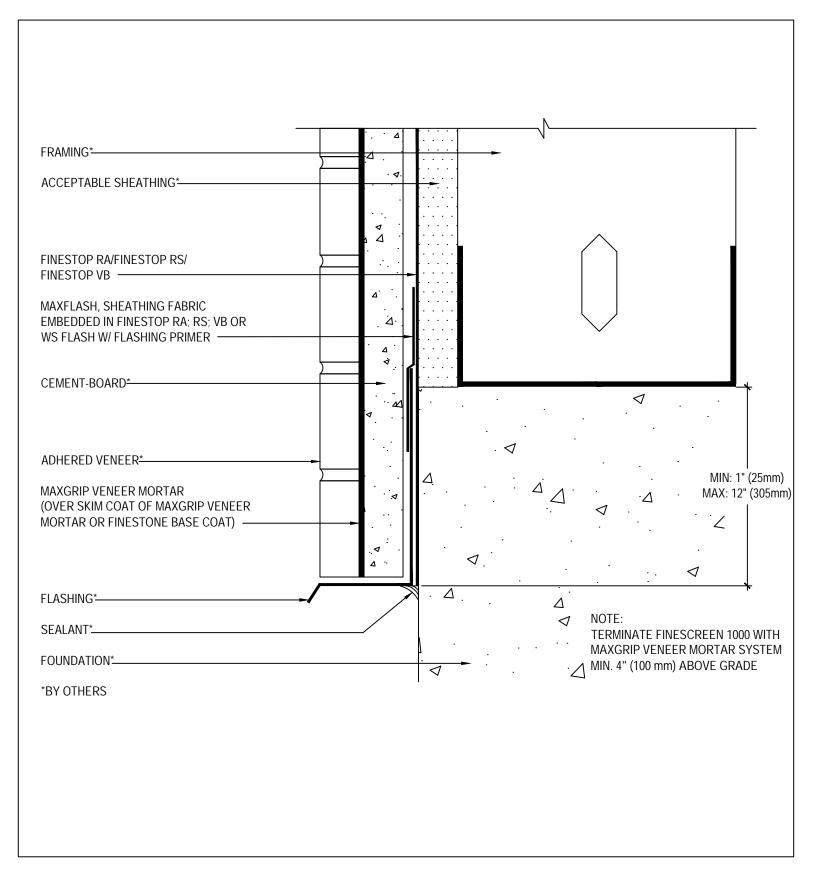
TYPICAL ISOMETRIC VIEW

FINESTONE FINESCREEN 1000 WITH MAXGRIP VENEER MORTAR

SCALE: NTS

01





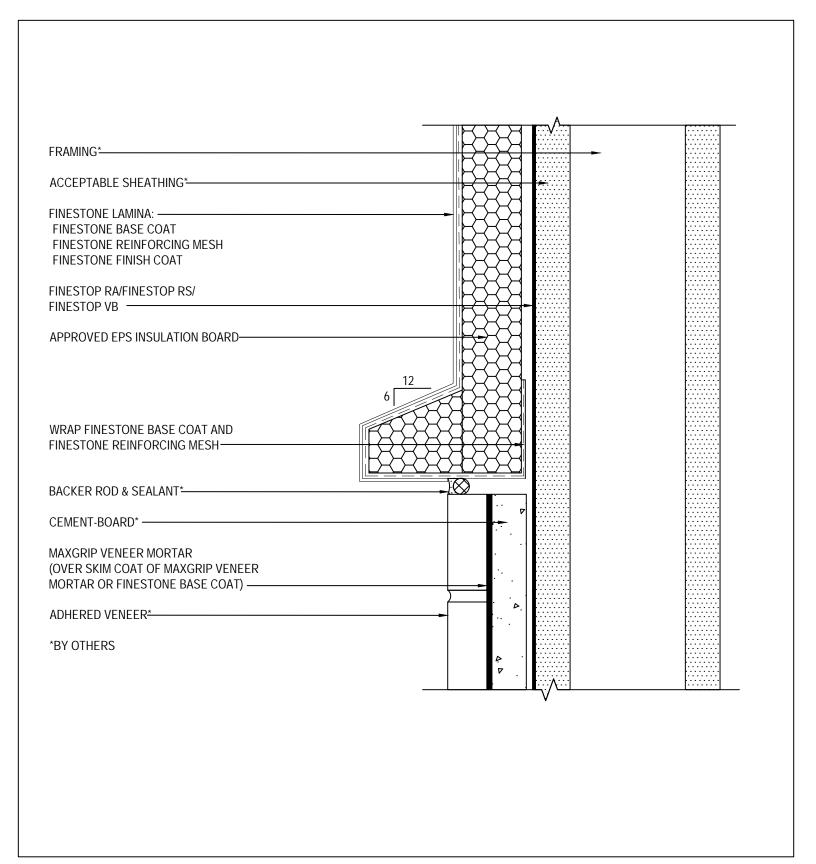
TYPICAL TERMINATION AT FOUNDATION

FINESTONE FINESCREEN 1000 WITH MAXGRIP VENEER MORTAR

SCALE: NTS

02

Structure, substrates, flashing, sealants, and other items which are not part of the BASF FINESTONE *FINESCREEN 1000 with MaxGrip Veneer Mortar* are the responsibility of others. This detail is subject to change without notice. BASF Corporation - Wall Systems (herein after BASF Wall Systems) accepts no liability for the end use of this detail. For conditions not shown, consult BASF Wall Systems for review of specific detail.



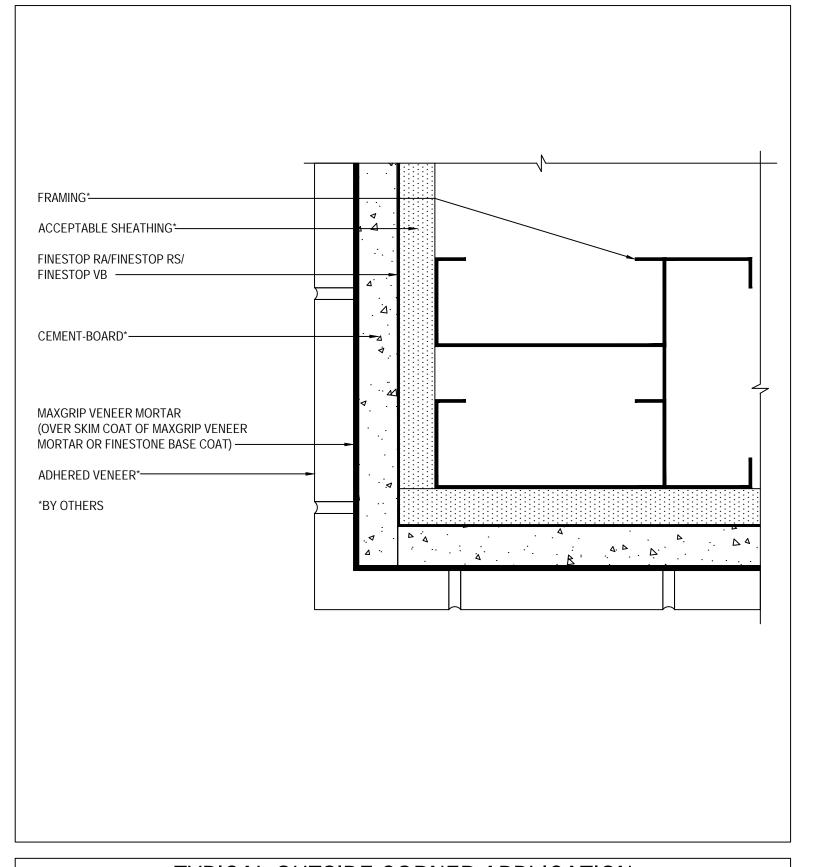
TYPICAL EIFS ABUTMENT TO ADHERED VENEER

FINESTONE FINESCREEN 1000 WITH MAXGRIP VENEER MORTAR

SCALE: NTS

03





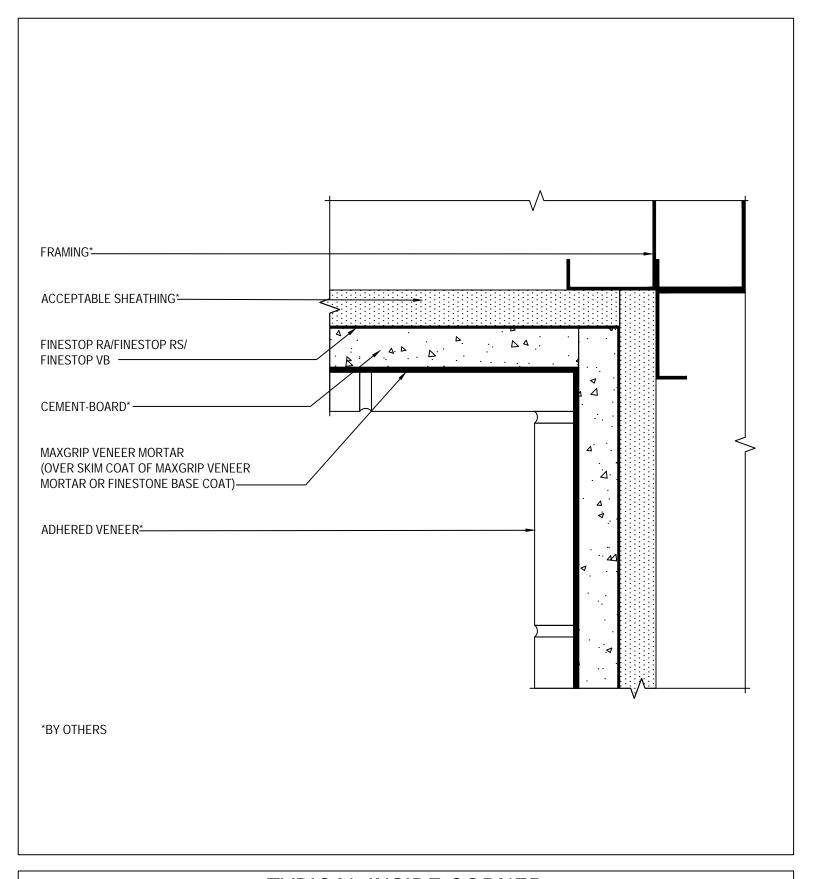
TYPICAL OUTSIDE CORNER APPLICATION

FINESTONE FINESCREEN 1000 WITH MAXGRIP VENEER MORTAR

SCALE: NTS

04

Structure, substrates, flashing, sealants, and other items which are not part of the BASF FINESTONE *FINESCREEN 1000 with MaxGrip Veneer Mortar* are the responsibility of others. This detail is subject to change without notice. BASF Corporation - Wall Systems (herein after BASF Wall Systems) accepts no liability for the end use of this detail. For conditions not shown, consult BASF Wall Systems for review of specific detail.



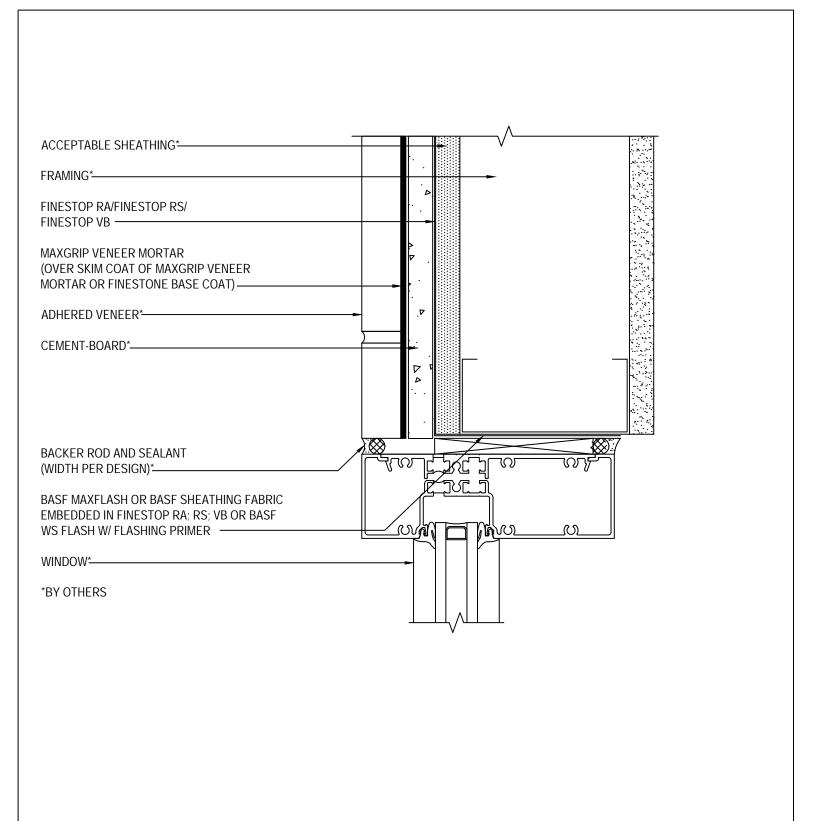
TYPICAL INSIDE CORNER

FINESTONE FINESCREEN 1000 WITH MAXGRIP VENEER MORTAR

SCALE: NTS

05

Structure, substrates, flashing, sealants, and other items which are not part of the BASF FINESTONE *FINESCREEN 1000 with MaxGrip Veneer Mortar* are the responsibility of others. This detail is subject to change without notice. BASF Corporation - Wall Systems (herein after BASF Wall Systems) accepts no liability for the end use of this detail. For conditions not shown, consult BASF Wall Systems for review of specific detail.



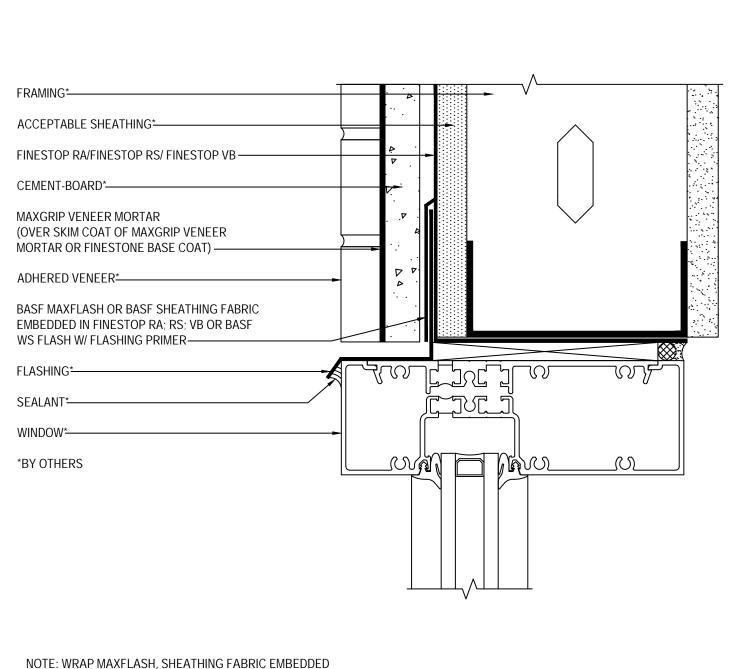
TYPICAL WINDOW JAMB (FLUSH)

FINESTONE FINESCREEN 1000 WITH MAXGRIP VENEER MORTAR

SCALE: NTS

06

Structure, substrates, flashing, sealants, and other items which are not part of the BASF FINESTONE *FINESCREEN 1000 with MaxGrip Veneer Mortar* are the responsibility of others. This detail is subject to change without notice. BASF Corporation - Wall Systems (herein after BASF Wall Systems) accepts no liability for the end use of this detail. For conditions not shown, consult BASF Wall Systems for review of specific detail.



NOTE: WRAP MAXFLASH, SHEATHING FABRIC EMBEDDED IN FINESTOP RA; RS; VB OR WS FLASH W/ FLASHING PRIMER INTO ROUGH OPENING ON HEAD IF ALSO INTENDED TO BE AN AIR BARRIER.

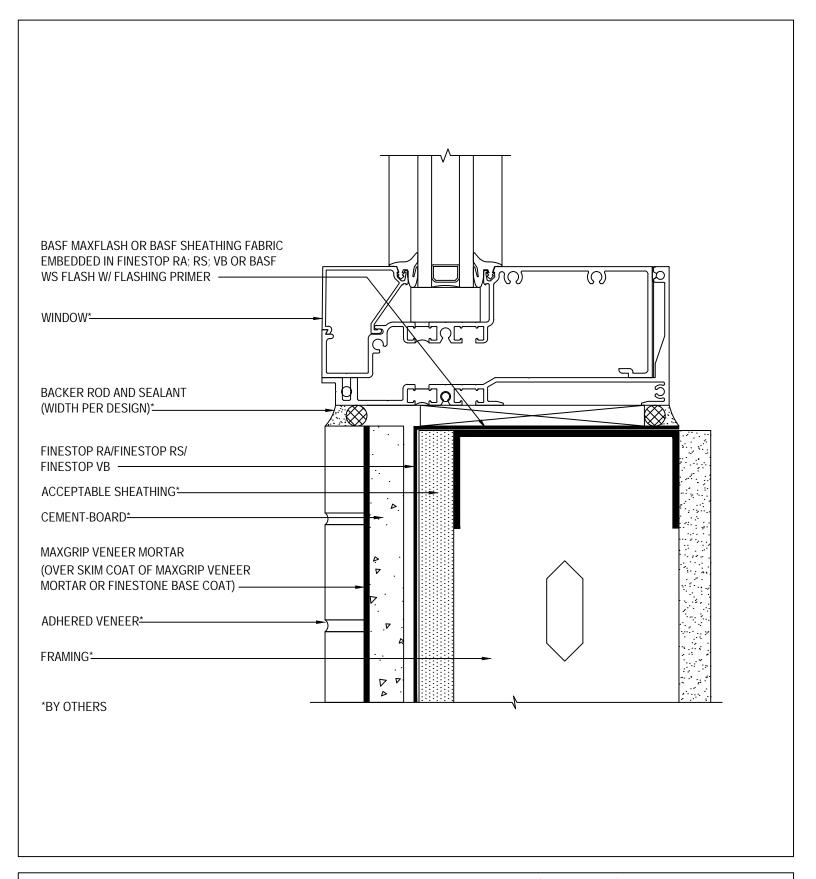
TYPICAL WINDOW HEAD (FLUSH)

FINESTONE FINESCREEN 1000 WITH MAXGRIP VENEER MORTAR

SCALE: NTS

07

Structure, substrates, flashing, sealants, and other items which are not part of the BASF FINESTONE *FINESCREEN 1000 with MaxGrip Veneer Mortar* are the responsibility of others. This detail is subject to change without notice. BASF Corporation - Wall Systems (herein after BASF Wall Systems) accepts no liability for the end use of this detail. For conditions not shown, consult BASF Wall Systems for review of specific detail.



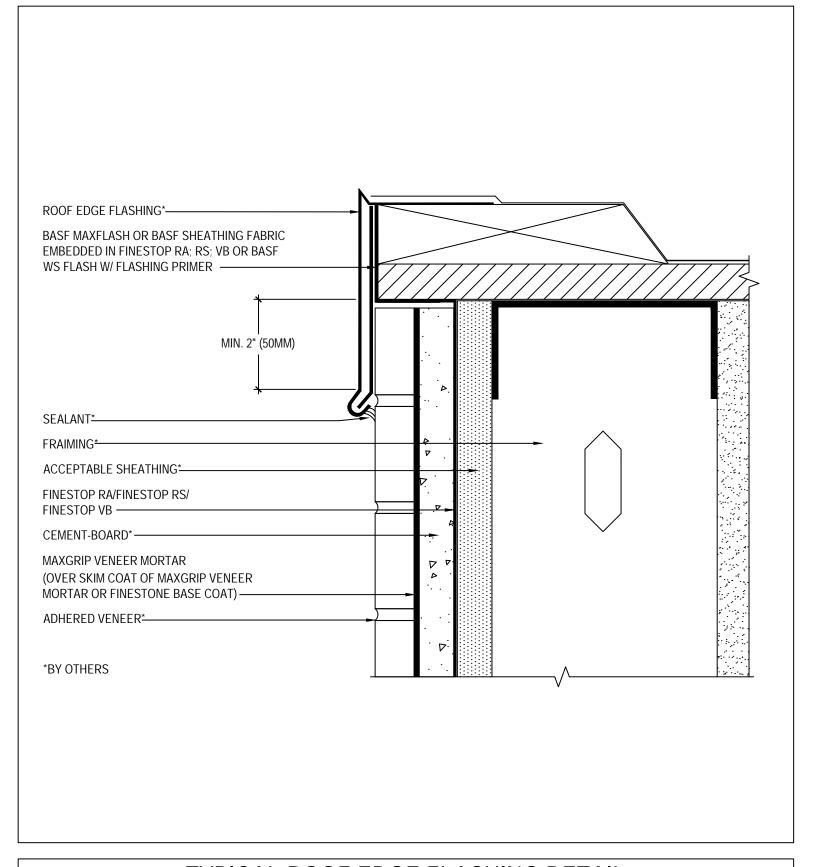
TYPICAL WINDOW SILL DETAIL (FLUSH)

FINESTONE FINESCREEN 1000 WITH MAXGRIP VENEER MORTAR

SCALE: NTS

80

Structure, substrates, flashing, sealants, and other items which are not part of the BASF FINESTONE *FINESCREEN 1000 with MaxGrip Veneer Mortar* are the responsibility of others. This detail is subject to change without notice. BASF Corporation - Wall Systems (herein after BASF Wall Systems) accepts no liability for the end use of this detail. For conditions not shown, consult BASF Wall Systems for review of specific detail.



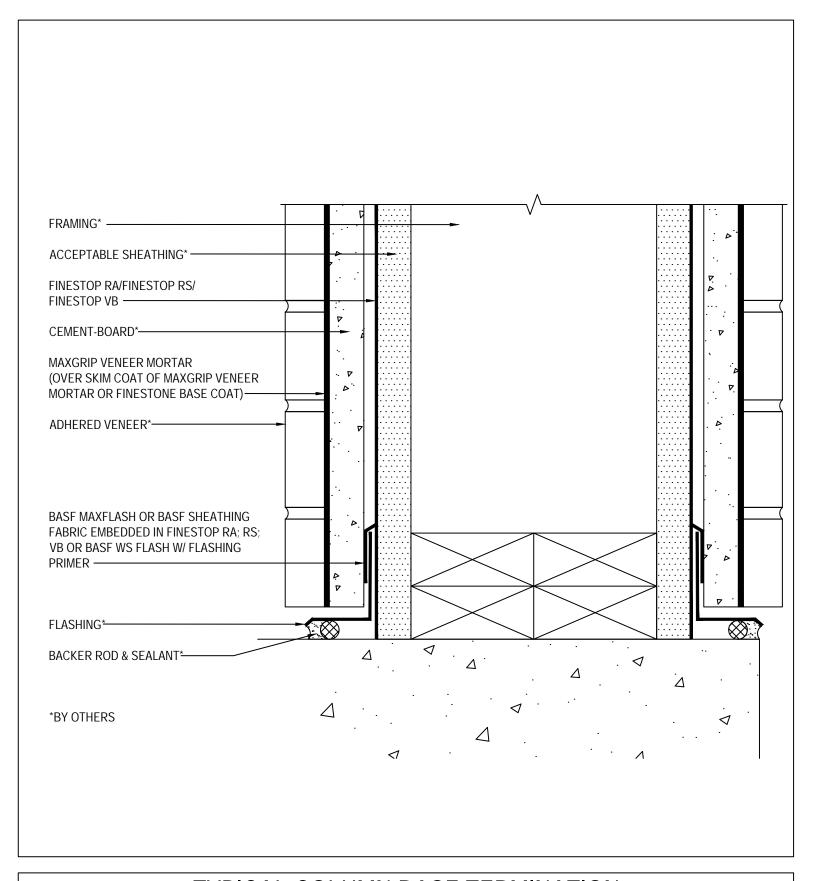
TYPICAL ROOF EDGE FLASHING DETAIL

FINESTONE FINESCREEN 1000 WITH MAXGRIP VENEER MORTAR

SCALE: NTS

09





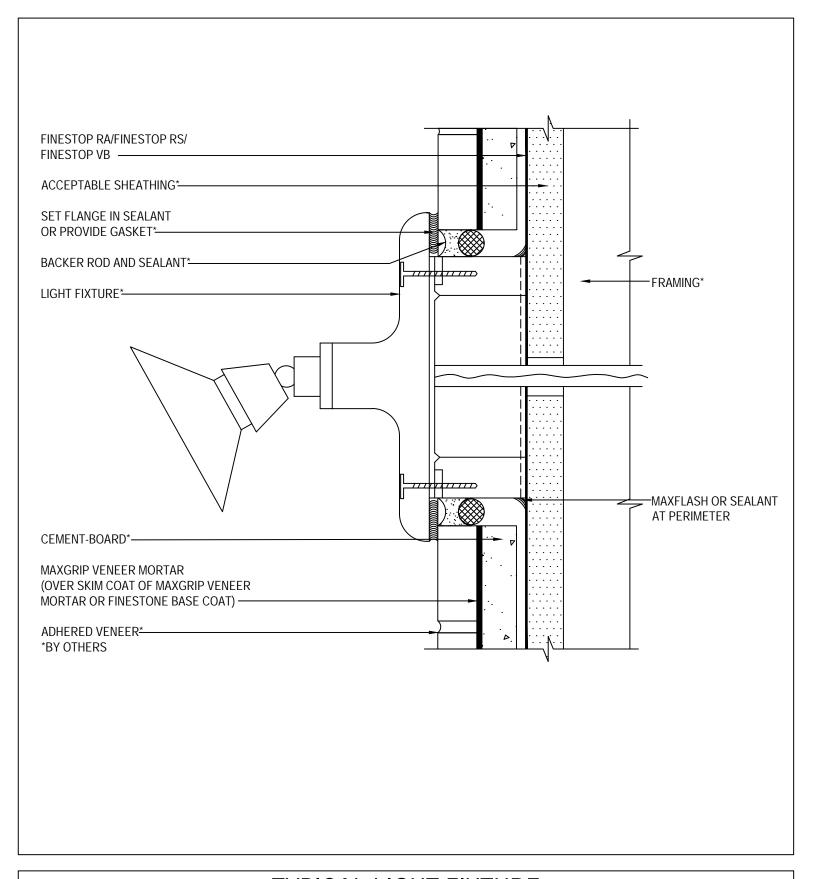
TYPICAL COLUMN BASE TERMINATION

FINESTONE FINESCREEN 1000 WITH MAXGRIP VENEER MORTAR

SCALE: NTS

10

Structure, substrates, flashing, sealants, and other items which are not part of the BASF FINESTONE *FINESCREEN 1000 with MaxGrip Veneer Mortar* are the responsibility of others. This detail is subject to change without notice. BASF Corporation - Wall Systems (herein after BASF Wall Systems) accepts no liability for the end use of this detail. For conditions not shown, consult BASF Wall Systems for review of specific detail.



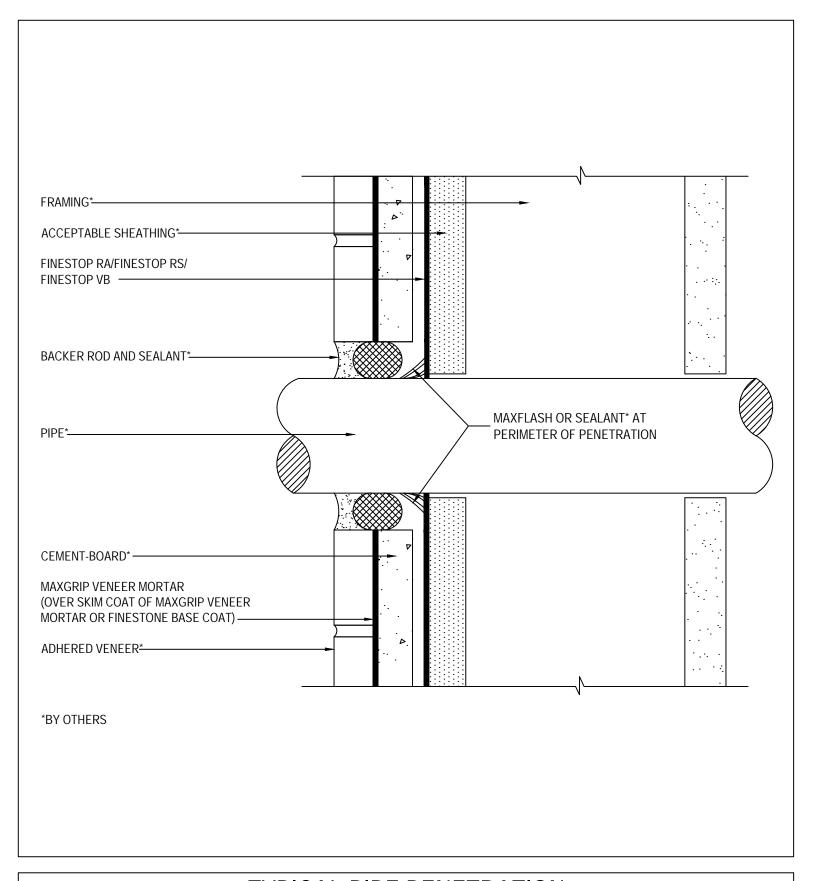
TYPICAL LIGHT FIXTURE

FINESTONE FINESCREEN 1000 WITH MAXGRIP VENEER MORTAR

SCALE: NTS

11





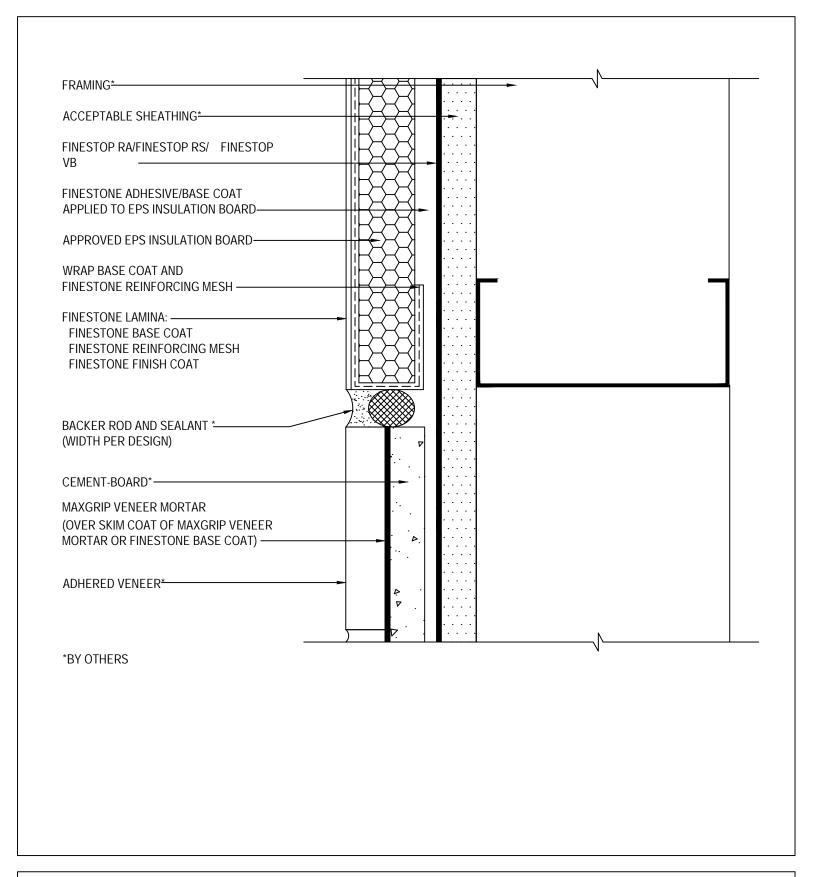
TYPICAL PIPE PENETRATION

FINESTONE FINESCREEN 1000 WITH MAXGRIP VENEER MORTAR

SCALE: NTS

12

Structure, substrates, flashing, sealants, and other items which are not part of the BASF FINESTONE *FINESCREEN 1000 with MaxGrip Veneer Mortar* are the responsibility of others. This detail is subject to change without notice. BASF Corporation - Wall Systems (herein after BASF Wall Systems) accepts no liability for the end use of this detail. For conditions not shown, consult BASF Wall Systems for review of specific detail.



TYPICAL TERMINATION AT DISSIMILAR MATERIAL (PLAN VIEW)

FINESTONE FINESCREEN 1000 WITH MAXGRIP VENEER MORTAR

SCALE: NTS

13

Structure, substrates, flashing, sealants, and other items which are not part of the BASF FINESTONE *FINESCREEN 1000 with MaxGrip Veneer Mortar* are the responsibility of others. This detail is subject to change without notice. BASF Corporation - Wall Systems (herein after BASF Wall Systems) accepts no liability for the end use of this detail. For conditions not shown, consult BASF Wall Systems for review of specific detail.

BASF Corporation - Wall Systems 889 Valley Park Drive

889 Valley Park Drive Shakopee, MN 55379 Phone: 800.589.1336

www.finestone.basf.com ©2019 BASF Corporation

rev 11/2019